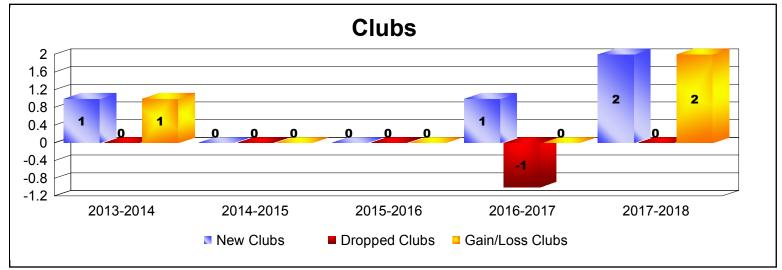
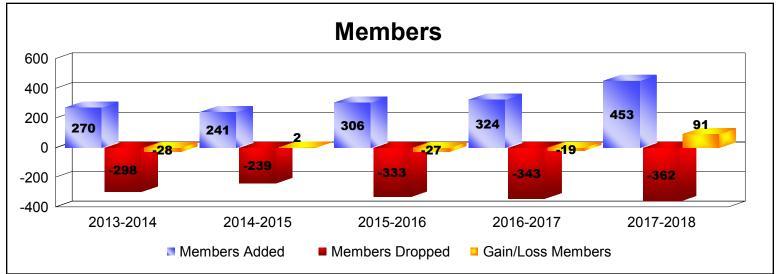
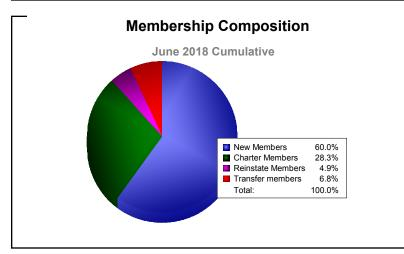
District 24 L

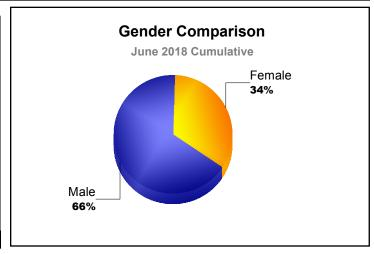
As of June 2018 Cumulative

Year	New Clubs	Dropped Clubs	Gain/ Loss Clubs	New Members	Charter Members	Reinstate Members	Transfer Members	Total Member Added	Total Members Dropped	Gain/ Loss Members
2013-2014	1	0	1	208	22	18	22	270	-298	-28
2014-2015	0	0	0	212	1	6	22	241	-239	2
2015-2016	0	0	0	244	3	8	51	306	-333	-27
2016-2017	1	-1	0	239	30	25	30	324	-343	-19
2017-2018	2	0	2	272	128	22	31	453	-362	91
Average	1	0	1	235	37	16	31	319	-315	4









MBR0065 Page 1 of 1 8/27/2018 9:26:08AM